

Reference Model for Service Oriented Architecture 1.0

Committee Specification 1, 2 August 2006

Document identifier:

soa-rm-cs

Location:

http://www.oasis-open.org/committees/tc home.php?wg abbrev=soa-rm

Editors:

C. Matthew MacKenzie, Adobe Systems Incorporated, mattm@adobe.com Ken Laskey, MITRE Corporation, klaskey@mitre.org Francis McCabe, Fujitsu Laboratories of America Limited, frankmccabe@mac.com Peter F Brown, peter@justbrown.net Rebekah Metz, Booz Allen Hamilton, metz_rebekah@bah.com

Abstract:

This Reference Model for Service Oriented Architecture is an abstract framework for understanding significant entities and relationships between them within a service-oriented environment, and for the development of consistent standards or specifications supporting that environment. It is based on unifying concepts of SOA and may be used by architects developing specific service oriented architectures or in training and explaining SOA.

A reference model is not directly tied to any standards, technologies or other concrete implementation details. It does seek to provide a common semantics that can be used unambiguously across and between different implementations. The relationship between the Reference Model and particular architectures, technologies and other aspects of SOA is illustrated in Figure 1.

While service-orientation may be a popular concept found in a broad variety of applications, this reference model focuses on the field of software architecture. The concepts and relationships described may apply to other "service" environments; however, this specification makes no attempt to completely account for use outside of the software domain.

Status:

This document is updated periodically on no particular schedule. Send comments to the editor(s).

Committee members should send comments on this specification to the soarm@lists.oasis-open.org list. Others should visit the SOA-RM TC home page at http://www.oasis-open.org/committees/tc_home.php?wg_abbrev=soa-rm, and record comments using the web form available there.

For information on whether any patents have been disclosed that may be essential to implementing this specification, and any offers of patent licensing terms, please refer to the Intellectual Property Rights section of the SOA-RM TC web page at:

http://www.oasis-open.org/committees/tc home.php?wg abbrev=soa-rm

The errata page for this specification is at:

http://www.oasis-open.org/committees/tc home.php?wg abbrev=soa-rm.

Notices

OASIS takes no position regarding the validity or scope of any intellectual property or other rights that might be claimed to pertain to the implementation or use of the technology described in this document or the extent to which any license under such rights might or might not be available; neither does it represent that it has made any effort to identify any such rights. Information on OASIS's procedures with respect to rights in OASIS specifications can be found at the OASIS website. Copies of claims of rights made available for publication and any assurances of licenses to be made available, or the result of an attempt made to obtain a general license or permission for the use of such proprietary rights by implementers or users of this specification, can be obtained from the OASIS Executive Director.

OASIS invites any interested party to bring to its attention any copyrights, patents or patent applications, or other proprietary rights, which may cover technology that may be required to implement this specification. Please address the information to the OASIS Executive Director.

Copyright © OASIS Open 2005-2006. All Rights Reserved.

This document and translations of it may be copied and furnished to others, and derivative works that comment on or otherwise explain it or assist in its implementation may be prepared, copied, published and distributed, in whole or in part, without restriction of any kind, provided that the above copyright notice and this paragraph are included on all such copies and derivative works. However, this document itself should not be modified in any way, such as by removing the copyright notice or references to OASIS, except as needed for the purpose of developing OASIS specifications, in which case the procedures for copyrights defined in the OASIS Intellectual Property Rights document must be followed, or as required to translate it into languages other than English.

The limited permissions granted above are perpetual and will not be revoked by OASIS or its successors or assigns.

This document and the information contained herein is provided on an "AS IS" basis and OASIS DISCLAIMS ALL WARRANTIES, EXPRESS OR IMPLIED, INCLUDING BUT NOT LIMITED TO ANY WARRANTY THAT THE USE OF THE INFORMATION HEREIN WILL NOT INFRINGE ANY RIGHTS OR ANY IMPLIED WARRANTIES OF MERCHANTABILITY OR FITNESS FOR A PARTICULAR PURPOSE.

Table of Contents

1	Introduction	4
	1.1 What is a reference model	4
	1.2 A Reference Model for Service Oriented Architectures	4
	1.3 Audience	5
	1.4 Guide to using the reference model	6
	1.5 Notational Conventions	6
	1.5.1 How to interpret concept maps.	6
	1.6 Relationships to Other Standards	7
2	Service Oriented Architecture	8
	2.1 What is Service Oriented Architecture?	8
	2.1.1 A worked Service Oriented Architecture example	9
	2.2 How is Service Oriented Architecture different?	10
	2.3 The Benefits of Service Oriented Architecture	11
3	The Reference Model	12
	3.1 Service	12
	3.2 Dynamics of Services	13
	3.2.1 Visibility	13
	3.2.2 Interacting with services	15
	3.2.3 Real World Effect	18
	3.3 About services	19
	3.3.1 Service description	20
	3.3.2 Policies and Contracts	22
	3.3.3 Execution context	24
4	Conformance Guidelines	26
5	References	27
	5.1 Normative	27
	5.2 Non-Normative	27
A.	Glossary	28
В.	Acknowledgments	31

1 Introduction

- 2 The notion of Service Oriented Architecture (SOA) has received significant attention within the
- 3 software design and development community. The result of this attention is the proliferation of
- 4 many conflicting definitions of SOA. Whereas SOA architectural patterns (or reference
- 5 architectures) may be developed to explain and underpin a generic design template supporting a
- 6 specific SOA, a reference model is intended to provide an even higher level of commonality, with
- 7 definitions that should apply to all SOA.

1.1 What is a reference model

- 9 A reference model is an abstract **framework** for understanding significant relationships among
- 10 the entities of some environment. It enables the development of specific reference or concrete
- 11 architectures using consistent standards or specifications supporting that environment. A
- 12 reference model consists of a minimal set of unifying concepts, axioms and relationships within a
- 13 particular problem domain, and is independent of specific standards, technologies,
- 14 implementations, or other concrete details.
- 15 As an illustration of the relationship between a reference model and the architectures that can
- derive from such a model, consider what might be involved in modeling what is important about
- 17 residential housing. In the context of a reference model, we know that concepts such as eating
- 18 areas, hygiene areas and sleeping areas are all important in understanding what goes into a
- 19 house. There are relationships between these concepts, and constraints on how they are
- 20 implemented. For example, there may be physical separation between eating areas and hygiene
- 21 areas.

1

8

- 22 The role of a reference architecture for housing would be to identify abstract solutions to the
- problems of providing housing. A general pattern for housing, one that addresses the needs of its
- occupants in the sense of, say, noting that there are bedrooms, kitchens, hallways, and so on is a
- 25 good basis for an abstract reference architecture. The concept of eating area is a reference
- 26 model concept, a kitchen is a realization of eating area in the context of the reference
- 27 architecture.
- 28 There may be more than one reference architecture that addresses how to design housing; for
- 29 example, there may be a reference architecture to address the requirements for developing
- 30 housing solutions in large apartment complexes, another to address suburban single family
- 31 houses, and another for space stations. In the context of high density housing, there may not be
- 32 a separate kitchen but rather a shared cooking space or even a communal kitchen used by many
- 33 families.
- 34 An actual or concrete architecture would introduce additional elements. It would incorporate
- 35 particular architectural styles, particular arrangements of windows, construction materials to be
- 36 used and so on. A blueprint of a particular house represents a specific architecture as it applies to
- a proposed or actually constructed dwelling.
- 38 The reference model for housing is, therefore, at least three levels of abstraction away from a
- 39 physical entity that can be lived in. The purpose of a reference model is to provide a common
- 40 conceptual framework that can be used consistently across and between different
- 41 implementations and is of particular use in modeling specific solutions.

1.2 A Reference Model for Service Oriented Architectures

- 43 The goal of this reference model is to define the essence of service oriented architecture, and
- 44 emerge with a vocabulary and a common understanding of SOA. It provides a normative
- 45 reference that remains relevant for SOA as an abstract and powerful model, irrespective of the
- 46 various and inevitable technology evolutions that will influence SOA deployment.

47 Figure 1 shows how a reference model for SOA relates to other distributed systems architectural

48 inputs. The concepts and relationships defined by the reference model are intended to be the

49 basis for describing references architectures and patterns that will define more specific categories

50 of SOA designs. Concrete architectures arise from a combination of reference architectures, 51

architectural patterns and additional requirements, including those imposed by technology

52 environments.

53

54

55

56

57

58

59

60

61 62

63 64

65

66

67 68

69

70

71

72

Architecture must account for the goals, motivation, and requirements that define the actual problems being addressed. While reference architectures can form the basis of classes of solutions, concrete architectures will define specific solution approaches.

Architecture is often developed in the context of a pre-defined environment, such as the protocols, profiles, specifications, and standards that are pertinent.

SOA implementations combine all of these elements, from the more generic architectural principles and infrastructure to the specifics that define the current needs, and represent specific implementations that will be built and used in an operational environment.

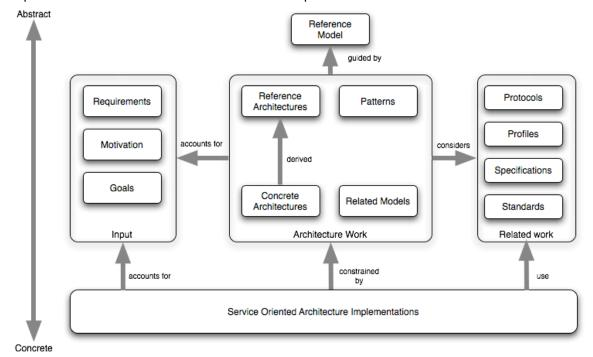


Figure 1 How the Reference Model relates to other work

1.3 Audience

The intended audiences of this document include non-exhaustively:

- Architects and developers designing, identifying or developing a system based on the service-oriented paradigm.
- Standards architects and analysts developing specifications that rely on service oriented architecture concepts.
- Decision makers seeking a "consistent and common" understanding of service oriented architectures.
- Users who need a better understanding of the concepts and benefits of service oriented architecture.

2 August 2006 soa-rm-cs Page 5 of 31

1.4 Guide to using the reference model

- 74 New readers are encouraged to read this reference model in its entirety. Concepts are presented 75 in an order that the authors hope promote rapid understanding.
- 76 This section introduces the conventions, defines the audience and sets the stage for the rest of the document. Non-technical readers are encouraged to read this information as it provides 77 78 background material necessary to understand the nature and usage of reference models.
- 79 Section 2 introduces the concept of SOA and identifies some of the ways that it differs from 80 previous paradigms for distributed systems. Section 2 offers guidance on the basic principles of 81 service oriented architecture. This can be used by non-technical readers to gain an explicit 82 understanding of the core principles of SOA and by architects as guidance for developing specific 83 service oriented architectures.
- 84 Section 3 introduces the Reference Model for SOA. In any framework as rich as SOA, it is difficult 85 to avoid a significant amount of cross referencing between concepts. This makes presentation of 86 the material subject to a certain amount of arbitrariness. We resolve this by introducing the 87 concept of service itself, then we introduce concepts that relate to the dynamic aspects of service 88 and finally we introduce those concepts that refer to the meta-level aspects of services such as 89 service description and policies as they apply to services.
- 90 Section 4 addresses compliance with this reference model.
- 91 The glossary provides definitions of terms that are relied upon within the reference model 92 specification but do not necessarily form part of the specification itself. Terms that are defined in 93 the glossary are marked in **bold** at their first occurrence in the document.
- 94 Note that while the concepts and relationships described in this reference model may apply to 95 other "service" environments, the definitions and descriptions contained herein focus on the field 96 of software architecture and make no attempt to completely account for use outside of the 97 software domain. Examples included in this document that are taken from other domains are 98 used strictly for illustrative purposes.

1.5 Notational Conventions

- 100 The key words MUST, MUST NOT, REQUIRED, SHALL, SHALL NOT, SHOULD, SHOULD NOT,
- 101 RECOMMENDED, MAY, and OPTIONAL in this document are to be interpreted as described in
- 102 [RFC2119].

99

104

105

106

107 108 109

110 111

114

73

103 References are surrounded with [square brackets and are in bold text].

1.5.1 How to interpret concept maps.

Concepts maps are used within this document. There is no normative convention for interpreting Concept maps and other than described herein, no detailed information can be derived from the concept maps herein.



- Figure 2 A basic concept map
- 112 As used in this document a line between two concepts represents a relationship, where the 113 relationship is not labeled but rather is described in the text immediately preceding or following the figure. The arrow on a line indicates an asymmetrical relationship, where the concept to 115 which the arrow points (Concept 2 in Figure 2) can be interpreted as depending in some way on

2 August 2006

the concept from which the line originates (Concept 1). The text accompanying each graphic describes the nature of each relationship.

118 1.6 Relationships to Other Standards

- Due to its nature, this reference model may have an implied relationship with any group that:
 - Considers its work "service oriented";

120

123

- Makes (publicly) an adoption statement to use the Reference Model for SOA as a base or
 inspiration for their work; and
 - Standards or technologies that claim to be service oriented.
- The reference model does not endorse any particular service-oriented architecture, or attest to the validity of third party reference model conformance claims.

2 Service Oriented Architecture

126

127

2.1 What is Service Oriented Architecture?

- 128 Service Oriented Architecture (SOA) is a paradigm for organizing and utilizing distributed
- 129 **capabilities** that may be under the control of different ownership domains.
- 130 In general, entities (people and organizations) create capabilities to solve or support a solution for
- the problems they face in the course of their business. It is natural to think of one person's needs
- being met by capabilities offered by someone else; or, in the world of distributed computing, one
- computer agent's requirements being met by a computer agent belonging to a different owner.
- There is not necessarily a one-to-one correlation between needs and capabilities; the granularity
- of needs and capabilities vary from fundamental to complex, and any given need may require the
- 136 combining of numerous capabilities while any single capability may address more than one need.
- 137 The perceived value of SOA is that it provides a powerful framework for matching needs and
- capabilities and for combining capabilities to address those needs.
- 139 Visibility, interaction, and effect are key concepts for describing the SOA paradigm. Visibility
- refers to the capacity for those with needs and those with capabilities to be able to see each
- other. This is typically done by providing descriptions for such aspects as functions and technical
- requirements, related constraints and policies, and mechanisms for access or response. The
- descriptions need to be in a form (or can be transformed to a form) in which their syntax and
- semantics are widely accessible and understandable.
- 145 Whereas visibility introduces the possibilities for matching needs to capabilities (and vice versa),
- interaction is the activity of using a capability. Typically mediated by the exchange of messages,
- an interaction proceeds through a series of information exchanges and invoked actions. There
- are many facets of interaction; but they are all grounded in a particular execution context the
- set of technical and business elements that form a path between those with needs and those with
- capabilities. This permits service providers and consumers to interact and provides a decision
- point for any policies and contracts that may be in force.
- The purpose of using a capability is to realize one or more **real world effects**. At its core, an
- interaction is "an act" as opposed to "an object" and the result of an interaction is an effect (or a
- set/series of effects). This effect may be the return of information or the change in the state of
- entities (known or unknown) that are involved in the interaction.
- 156 We are careful to distinguish between *public* actions and *private* actions; private actions are
- inherently unknowable by other parties. On the other hand, public actions result in changes to the
- 158 state that is shared between at least those involved in the current execution context and possibly
- shared by others. Real world effects are, then, couched in terms of changes to this **shared state**.
- 160 The expected real world effects form an important part of the decision on whether a particular
- 161 capability matches similarly described needs. At the interaction stage, the description of real
- world effects establishes the expectations of those using the capability. Note, it is not possible
- to describe every effect from using a capability. A cornerstone of SOA is that capabilities can be
- 164 used without needing to know all the details.
- This description of SOA has yet to mention what is usually considered the central concept: the
- service. The noun "service" is defined in dictionaries as "The performance of work (a function) by
- one for another." However, service, as the term is generally understood, also combines the
- 168 following related ideas:

169

- The capability to perform work for another
- The specification of the work offered for another
- The offer to perform work for another

- 172 These concepts emphasize a distinction between a capability and the ability to bring that
- 173 capability to bear. While both needs and capabilities exist independently of SOA, in SOA,
- services are the mechanism by which needs and capabilities are brought together.
- SOA is a means of organizing solutions that promotes reuse, growth and interoperability. It is not
- 176 itself a solution to domain problems but rather an organizing and delivery paradigm that enables
- one to get more value from use both of capabilities which are locally "owned" and those under the
- 178 control of others. It also enables one to express solutions in a way that makes it easier to modify
- or evolve the identified solution or to try alternate solutions. SOA does not provide any domain
- 180 elements of a solution that do not exist without SOA.
- Note that while an SOA service brings together needs and capabilities, the provider of the
- 182 underlying capability may not be the same entity that eventually provides the service which
- 183 accesses that capability. In reality, the entity with the domain expertise to create, maintain, and
- evolve a given capability may not have the expertise or the desire to create, maintain, and evolve
- 185 its service access.
- 186 The concepts of visibility, interaction, and effect apply directly to services in the same manner as
- these were described for the general SOA paradigm. Visibility is promoted through the **service**
- 188 **description** which contains the information necessary to interact with the service and describes
- this in such terms as the service inputs, outputs, and associated semantics. The service
- 190 description also conveys what is accomplished when the service is invoked and the conditions for
- 191 using the service.
- 192 In general, entities (people and organizations) offer capabilities and act as service providers.
- 193 Those with needs who make use of services are referred to as **service consumers**. The service
- 194 description allows prospective consumers to decide if the service is suitable for their current
- needs and establishes whether a consumer satisfies any requirements of the service provider.
- 196 (Note, service providers and service consumers are sometimes referred to jointly as **service**
- 197 participants.)
- 198 In most discussions of SOA, the terms "loose coupling" and "coarse-grained" are commonly
- applied as SOA concepts, but these terms have intentionally not been used in the current
- 200 discussion because they are subjective trade-offs and without useful metrics. In terms of needs
- and capabilities, granularity and coarseness are usually relative to detail for the level of the
- problem being addressed, e.g. one that is more strategic vs. one down to the algorithm level, and
- defining the optimum level is not amenable to counting the number of interfaces or the number or
- 204 types of information exchanges connected to an interface.
- Note that although SOA is commonly implemented using Web services, services can be made
- visible, support interaction, and generate effects through other implementation strategies. Web
- 207 service-based architectures and technologies are specific and concrete. While the concepts in the
- 208 Reference Model apply to such systems, Web services are too solution specific to be part of a
- 209 general reference model.

210211

212

213

214

215

216

217

218

219

220

221

2.1.1 A worked Service Oriented Architecture example

An electric utility has the capacity to generate and distribute electricity (the underlying capability). The wiring from the electric company's distribution grid (the service) provides the means to supply electricity to support typical usage for a residential consumer's house (service functionality), and a consumer accesses electricity generated (the output of invoking the service) via a wall outlet (service interface). In order to use the electricity, a consumer needs to understand what type of plug to use, what is the voltage of the supply, and possible limits to the load; the utility presumes that the customer will only connect devices that are compatible with the voltage provided and load supported; and the consumer in turn assumes that compatible consumer devices can be connected without damage or harm (service technical assumptions).

222 A residential or business user will need to open an account with the utility in 223 order to use the supply (service constraint) and the utility will meter usage and 224 expects the consumer to pay for use at the rate prescribed (service policy). 225 When the consumer and utility agree on constraints and polices (service 226 contract), the consumer can receive electricity using the service as long as the 227 electricity distribution grid and house connection remain intact (e.g. a storm 228 knocking down power lines would disrupt distribution) and the consumer can 229 have payment sent (e.g. a check by mail or electronic funds transfer) to the utility 230 (reachability).

Another person (for example, a visitor to someone else's house) may use a contracted supply without any relationship with the utility or any requirement to also satisfy the initial service constraint (i.e. reachability only requires intact electricity distribution) but would nonetheless be expected to be compatible with the service interface.

In certain situations (for example, excessive demand), a utility may limit supply or institute rolling blackouts (service policy). A consumer might lodge a formal complaint if this occurred frequently (consumer's implied policy).

If the utility required every device to be hardwired to its equipment, the underlying capability would still be there but this would be a very different service and have a very different service interface.

2.2 How is Service Oriented Architecture different?

Unlike Object Oriented Programming paradigms, where the focus is on packaging data with operations, the central focus of Service Oriented Architecture is the task or business function – getting something done.

246 This distinction manifests itself in several ways:

231

232

233

234

235

236

237

238

239

240

241

242243

244 245

247

248

249

250

251

252

253

254

255

256

257 258

259

266

267

268

269

270

- OO has intentional melding of methods to a given data object. The methods can be thought
 of as a property of the object. For SOA, one can think of the services as being the access to
 methods but the actual existence of methods and any connection to objects is incidental.
- To use an object, it must first be instantiated while one interacts with a service where it exists.
- An object exposes structure but there is no way to express semantics other than what can be captured as comments in the class definition. SOA emphasizes the need for clear semantics.

Both OO and SOA are as much a way of thinking about representing things and actions in the world as these are about the specifics of building a system. The important thing is understanding and applying the paradigm. So the question is not "what is a service?" any more than it is "what is an object?" Anything can be a service in the same way anything can be an object. The challenge is to apply the paradigms to enhance clarity and get things done. SOA provides a more viable basis for large scale systems because it is a better fit to the way human activity itself is managed – by delegation.

How does this paradigm of SOA differ from other approaches to organizing and understanding Information Technology assets? Essentially, there are two areas in which it differs both of which shape the framework of concepts that underlie distributed systems.

First, SOA reflects the reality that ownership boundaries are a motivating consideration in the architecture and design of systems. This recognition is evident in the core concepts of visibility, interaction and effect.

However, SOA does not itself address all the concepts associated with ownership, ownership domains and actions communicated between legal peers. To fully account for concepts such as trust, business transactions, authority, delegation and so on – additional conceptual frameworks and architectural elements are required. Within the context of SOA, these are likely to be represented and referenced within **service descriptions** and **service interfaces**. The presence

271 of service descriptions and service interfaces provides a ready location for including such

soa-rm-cs

- references and thus facilitates reuse of externally developed frameworks and interoperability among systems availing themselves of this reuse.
- Second, SOA applies the lessons learned from commerce to the organization of IT assets to
- facilitate the matching of capabilities and needs. That two or more entities come together within
- the context of a single interaction implies the exchange of some type of value. This is the same
- 277 fundamental basis as trade itself, and suggests that as SOAs evolve away from interactions
- defined in a point-to-point manner to a marketplace of services; the technology and concepts can
- scale as successfully as the commercial marketplace.

2.3 The Benefits of Service Oriented Architecture

- The main drivers for SOA-based architectures are to facilitate the manageable growth of large-
- scale enterprise systems, to facilitate Internet-scale provisioning and use of services and to
- reduce costs in organization to organization cooperation.
- The value of SOA is that it provides a simple scalable paradigm for organizing large networks of
- systems that require interoperability to realize the value inherent in the individual components.
- 286 Indeed, SOA is scalable because it makes the fewest possible assumptions about the network
- and also minimizes any trust assumptions that are often implicitly made in smaller scale systems.
- 288 An architect using SOA principles is better equipped, therefore, to develop systems that are
- scalable, evolvable and manageable. It should be easier to decide how to integrate functionality
- across ownership boundaries. For example, a large company that acquires a smaller company
- 291 must determine how to integrate the acquired IT infrastructure into its overall IT portfolio.
- 292 Through this inherent ability to scale and evolve, SOA enables an IT portfolio which is also
- adaptable to the varied needs of a specific problem domain or process architecture. The
- 294 infrastructure SOA encourages is also more agile and responsive than one built on an
- 295 exponential number of pair-wise interfaces. Therefore, SOA can also provide a solid foundation
- 296 for business agility and adaptability.

280

3 The Reference Model

Figure 3 illustrates the principal concepts this reference model defines. The relationships between them are developed as each concept is defined in turn.

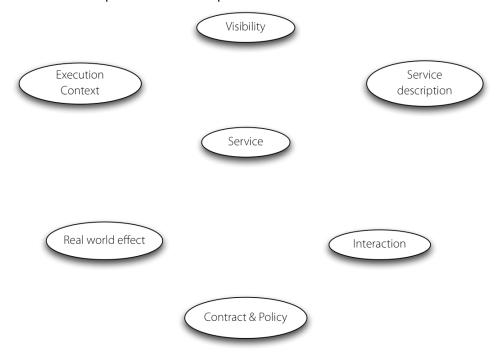


Figure 3 Principal concepts in the Reference Model

3.1 Service

A **service** is a mechanism to enable access to one or more capabilities, where the access is provided using a prescribed interface and is exercised consistent with constraints and policies as specified by the service description. A service is provided by an entity – the **service provider** – for use by others, but the eventual consumers of the service may not be known to the service provider and may demonstrate uses of the service beyond the scope originally conceived by the provider.

A service is accessed by means of a service interface (see Section 3.3.1.4), where the interface comprises the specifics of how to access the underlying capabilities. There are no constraints on what constitutes the underlying capability or how access is implemented by the service provider. Thus, the service could carry out its described functionality through one or more automated and/or manual processes that themselves could invoke other available services.

A service is opaque in that its implementation is typically hidden from the **service consumer** except for (1) the information and behavior models exposed through the service interface and (2) the information required by service consumers to determine whether a given service is appropriate for their needs.

The consequence of invoking a service is a realization of one or more real world effects (see Section 3.2.3). These effects may include:

- 1. information returned in response to a request for that information,
- 2. a change to the shared state of defined entities, or

3. some combination of (1) and (2).

Note, the service consumer in (1) does not typically know how the information is generated, e.g. whether it is extracted from a database or generated dynamically; in (2), it does not typically know how the state change is effected.

The service concept above emphasizes a distinction between a capability that represents some functionality created to address a need and the point of access where that capability is brought to bear in the context of SOA. It is assumed that capabilities exist outside of SOA. In actual use, maintaining this distinction may not be critical (i.e. the service may be talked about in terms of being the capability) but the separation is pertinent in terms of a clear expression of the nature of SOA and the value it provides.

3.2 Dynamics of Services

From a dynamic perspective, there are three fundamental concepts that are important in understanding what is involved in interacting with services: the visibility between service providers and consumers, the interaction between them, and the real world effect of interacting with a service.

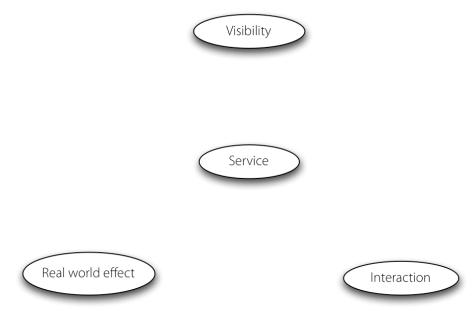
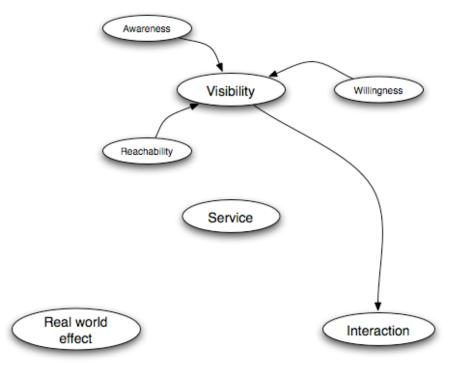


Figure 4 Concepts around the dynamics of service

3.2.1 Visibility

For a service provider and consumer to interact with each other they have to be able to 'see' each other. This is true for any consumer/provider relationship – including in an application program where one program calls another: without the proper libraries being present the function call cannot complete. In the case of SOA, visibility needs to be emphasized because it is not necessarily obvious how service participants *can* see each other.



348 Figure 5 Concepts around Visibility

Visibility is the relationship between service consumers and providers that is satisfied when they are able to interact with each other. Preconditions to visibility are **awareness**, **willingness** and **reachability**. The initiator in a service interaction MUST be aware of the other parties, the participants MUST be predisposed to interaction, and the participants MUST be able to interact.

3.2.1.1 Awareness

Both the service provider and the service consumer MUST have information that would lead them to know of the other's existence. Technically, the prime requirement is that the *initiator* of a service interaction has knowledge of the responder. The fact of a successful initiation is often sufficient to inform the responder of the other's existence.

Awareness is a state whereby one party has knowledge of the existence of the other party. Awareness does not imply willingness or reachability. Awareness of service offerings is often effected by various *discovery* mechanisms. For a service consumer to discover a service, the service provider must be capable of making details of the service (notably service description and policies) available to potential consumers; and consumers must be capable of becoming aware of that information. Conversely, the service provider may want to discover likely consumers and would need to become aware of the consumer's description. In the following, we will discuss awareness in terms of service visibility but the concepts are equally valid for consumer visibility.

Service awareness requires that the **service description** and **policy** – or at least a suitable subset thereof – be available in such a manner and form that, directly or indirectly, a potential consumer is aware of the existence and capabilities of the service. The extent to which the description is "pushed" by the service provider, "pulled" by a potential consumer, subject to a probe or another method, will depend on many factors.

For example, a service provider may advertise and promote their service by either including it in a service directory or broadcasting it to all consumers; potential consumers may broadcast their particular service needs in the hope that a suitable service responds with a proposal or **offer**, or a service consumer might also probe an entire network to determine if suitable services exist. When the demand for a service is higher than the supply, then, by advertising their needs,

- potential consumers are likely to be more effective than service providers advertising offered services.
- 378 One way or another, the potential consumer must acquire sufficient descriptions to evaluate
- whether a given service matches its needs and, if so, the method for the consumer to interact
- 380 with the service.

381

393

3.2.1.2 Willingness

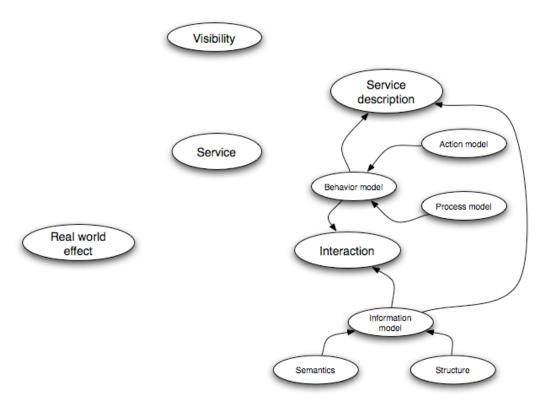
- 382 Associated with all service interactions is intent it is an intentional act to initiate and to
- participate in a service interaction. For example, if a service consumer discovers a service via its
- description in a registry, and the consumer initiates an interaction, if the service provider does not
- 385 cooperate then there can be no interaction. In some circumstances it is precisely the correct
- behavior for a service to fail to respond for example, it is the classic defense against certain
- 387 denial-of-service attacks.
- 388 The extent of a service participant's willingness to engage in service interactions may be the
- subject of policies. Those policies may be documented in the service description.
- 390 Willingness on the part of service providers and consumers to interact is not the same as a
- 391 willingness to perform requested actions. A service provider that rejects all attempts to cause it to
- 392 perform some action may still be fully willing and engaged in interacting with the consumer.

3.2.1.3 Reachability

- 394 Reachability is the relationship between service participants where they are able to interact;
- 395 possibly by exchanging information. Reachability is an essential pre-requisite for service
- interaction participants MUST be able to communicate with each other.
- 397 A service consumer may have the intention of interacting with a service, and may even have all
- 398 the information needed to communicate with it. However, if the service is not reachable, for
- example if there is not a communication path between the consumer and provider, then,
- 400 effectively, the service is not visible to the consumer.

401 3.2.2 Interacting with services

- 402 Interacting with a service involves performing actions against the service. In many cases, this is
- 403 accomplished by sending and receiving messages, but there are other modes possible that do
- 404 not involve explicit message transmission. For example, a service interaction may be effected by
- 405 modifying the state of a shared resource. However, for simplicity, we often refer to message
- 406 exchange as the primary mode of interaction with a service.



407

409

410

411

412

421

422

423

424

425

426

429

408 Figure 6 Service Interaction concepts

Figure 6 illustrates the key concepts that are important in understanding what it is involved in interacting with services; these revolve around the service description – which references a **information model** and a **behavior model**.

3.2.2.1 Information model

The information model of a service is a characterization of the information that may be exchanged with the service. Only information and data that are potentially exchanged with a service are generally included within that service's information model.

The scope of the information model includes the format of information that is exchanged, the structural relationships within the exchanged information and also the definition of terms used.

Particularly for information that is exchanged across an ownership boundary, an important aspect of the service information model is the consistent interpretation of strings and other tokens in the information.

The extent to which one system can effectively interpret information from another system is governed by the **semantic engagement** of the various systems. The semantic engagement of a system is a relationship between the system and information it may encounter. This is highly variable and application dependent; for example an encryption service interprets all information as a stream of bytes for it to encrypt or decrypt, whereas a database service would attempt to interpret the same information stream in terms of requests to query and/or modify the database.

Loosely, one might partition the interpretation of an informational block into structure (syntax) and semantics (meaning); although both are part of the information model.

3.2.2.1.1 Structure

- Knowing the representation, structure, and form of information required is a key initial step in ensuring effective interactions with a service. There are several levels of such structural
- 432 information; including the encoding of character data, the format of the data and the structural
- data types associated with elements of the information.

- 434 A described information model typically has a great deal to say about the form of messages.
- However, knowing the type of information is not sufficient to completely describe the appropriate
- 436 interpretation of data. For example, within a street address structure, the city name and the street
- 1437 name are typically given the same data type some variant of the string type. However, city
- 438 names and street names are not really the same type of thing at all. Distinguishing the correct
- 439 interpretation of a city name string and a street name string is not possible using type-based
- techniques it requires additional information that cannot be expressed purely in terms of the
- 441 structure of data.

442 3.2.2.1.2 Semantics

- The primary task of any communication infrastructure is to facilitate the exchange of information
- and the exchange of intent. For example, a purchase order combines two somewhat orthogonal
- aspects: the description of the items being purchased and the fact that one party intends to
- purchase those items from another party. Even for exchanges that do not cross any ownership
- boundaries, exchanges with services have similar aspects.
- 448 Especially in the case where the exchanges are across ownership boundaries, a critical issue is
- the interpretation of the data. This interpretation MUST be consistent between the participants in
- 450 the service interaction. Consistent interpretation is a stronger requirement than merely type (or
- structural) consistency the tokens in the data itself must also have a shared basis.
- There is often a huge potential for variability in representing street addresses. For example, an
- address in San Francisco, California may have variations in the way the city is represented: SF,
- 454 San Francisco, San Fran, the City by the Bay are all alternate denotations of the same city. For
- successful exchange of address information, all the participants must have a consistent view of
- 456 the meaning of the address tokens if address information is to be reliably shared.
- The formal descriptions of terms and the relationships between them (e.g., an ontology) provides
- a firm basis for selecting correct interpretations for elements of information exchanged. For
- 459 example, an ontology can be used to capture the alternate ways of expressing the name of a city
- as well as distinguishing a city name from a street name.
- 461 Note that, for the most part, it is not expected that service consumers and providers would
- 462 actually exchange descriptions of terms in their interaction but, rather, would reference existing
- descriptions the role of the semantics being a background one and these references would be
- 464 included in the service descriptions.
- 465 Specific domain semantics are beyond the scope of this reference model; but there is a
- 466 requirement that the service interface enable providers and consumers to identify unambiguously
- 467 those definitions that are relevant to their respective domains.

3.2.2.2 Behavior model

468

- 469 The second key requirement for successful interactions with services is knowledge of the actions
- invoked against the service and the process or temporal aspects of interacting with the service.
- 471 This is characterized as knowledge of the actions on, responses to, and temporal dependencies
- 472 between actions on the service.
- 473 For example, in a security-controlled access to a database, the actions available to a service
- 474 consumer include presenting credentials, requesting database updates and reading results of
- 475 queries. The security may be based on a challenge-response protocol. For example, the initiator
- 476 presents an initial token of identity, the responder presents a challenge and the initiator responds
- 477 to the challenge in a way that satisfies the database. Only after the user's credentials have been
- verified will the actions that relate to database update and query be accepted.
- The sequences of actions involved are a critical aspect of the knowledge required for successful
- 480 use of the secured database.

3.2.2.2.1 Action model

- 482 The action model of a service is the characterization of the actions that may be invoked against
- the service. Of course, a great portion of the behavior resulting from an action may be private;
- however, the expected public view of a service surely includes the implied effects of actions.
- 485 For example, in a service managing a bank account, it is not sufficient to know that you need to
- 486 exchange a given message (with appropriate authentication tokens), in order to use the service. It
- is also necessary to understand that using the service may actually affect the state of the account
- 488 (for example, withdrawing cash); that dependencies are involved (for example, a withdrawal
- reguest must be less than the account balance); or that the data changes made have different
- 490 value in different contexts (for example, changing the data in a bank statement is not the same as
- 491 changing the amount in the account).

3.2.2.2.2 Process Model

- The **process model** characterizes the temporal relationships and temporal properties of actions
- and events associated with interacting with the service.
- Note that although the process model is an essential part of this Reference Model, its extent is
- 496 not completely defined. Some process models MAY include aspects that are not strictly part of
- 497 SOA for example, in this Reference Model we do not address the orchestration of multiple
- 498 services, although orchestration and choreography may be part of the process model. At a
- 499 minimum, the process model MUST cover the interactions with the service itself.
- The reason that orchestration (and choreography) are not part of the SOA RM is that the focus of
- the RM is on modeling what service is and what key relationships are involved in modeling
- 502 service.

481

492

- 503 Beyond the straightforward mechanics of interacting with a service there are other, higher-order,
- attributes of services' process models that are also often important. These can include whether
- 505 the service is **idempotent**, whether the service is **long-running** in nature and whether it is
- 506 important to account for any **transactional** aspects of the service.

507 3.2.3 Real World Effect

- There is always a particular purpose associated with interacting with a service. Conversely, a
- service provider (and consumer) often has a priori conditions that apply to its interactions. The
- service consumer is trying to achieve some result by using the service, as is the service provider.
- At first sight, such a goal can often be expressed as "trying to get the service to do something".
- This is sometimes known as the "real world effect" of using a service. For example, an airline
- reservation service can be used to learn about available flights, seating and ultimately to book
- 514 travel the desired real world effect being information and a seat on the right flight.
- As was discussed in Section 3.1, a real world effect can be the response to a request for
- 516 information or the change in the state of some defined entities shared by the service participants.
- In this context, the shared state does not necessarily refer to specific state variables being saved
- 518 in physical storage but rather represents shared information about the affected entities. So in the
- example of the airline reservation, the shared state that there is a seat reserved on a particular
- 520 flight represents a common understanding between a future passenger and the airline. The
- details of actual state changes whether on the part of the passenger (e.g. fund balances
- 522 required to pay for the ticket) or of the airline (e.g. that a seat is sold for that flight) are not

shared by the other.

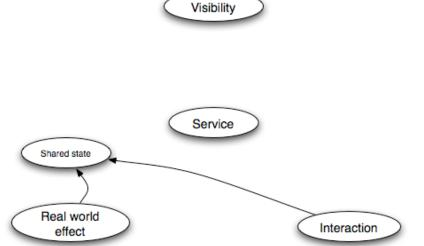


Figure 7 Real World Effect and shared state

 In addition, the internal actions that service providers and consumers perform as a result of participation in service interactions are, by definition, private and fundamentally unknowable. By unknowable we mean both that external parties cannot see others' private actions and, furthermore, SHOULD NOT have explicit knowledge of them. Instead we focus on the set of facts shared by the parties – the shared state. Actions by service providers and consumers lead to modifications of this shared state; and the real world effect of a service interaction is the accumulation of the changes in the shared state.

For example, when an airline has confirmed a seat for a passenger on a flight this represents a fact that both the airline and the passenger share – it is part of their shared state. Thus the real world effect of booking the flight is the modification of this shared state – the creation of the fact of the booking. Flowing from the shared facts, the passenger, the airline, and interested third parties may make inferences – for example, when the passenger arrives at the airport the airline confirms the booking and permits the passenger onto the airplane (subject of course to the passenger meeting the other requirements for traveling).

For the airline to know that the seat is confirmed it will likely require some private action to record the reservation. However, a passenger should not have to know the details of the airline internal procedures. Likewise, the airline does not know if the reservation was made by the passenger or someone acting on the passenger's behalf. The passenger's and the airline's understanding of the reservation is independent of how the airline maintains its records or who initiated the action.

There is a strong relationship between the shared state and the interactions that lead up to that state. The elements of the shared state SHOULD be inferable from that prior interaction together with other context as necessary. In particular, it is not required that the state be recorded; although without such recording it may become difficult to audit the interaction at a subsequent time.

3.3 About services

In support of the dynamics of interacting with services are a set of concepts that are about services themselves. These are the service description, the execution context of the service and the contracts and policies that relate to services and service participants.




Figure 8 About services

3.3.1 Service description

One of the hallmarks of a Service Oriented Architecture is the large amount of associated documentation and description.

The service description represents the information needed in order to use a service. In most cases, there is no one "right" description but rather the elements of description required depend on the context and the needs of the parties using the associated entity. While there are certain elements that are likely to be part of any service description, most notably the information model, many elements such as function and policy may vary.

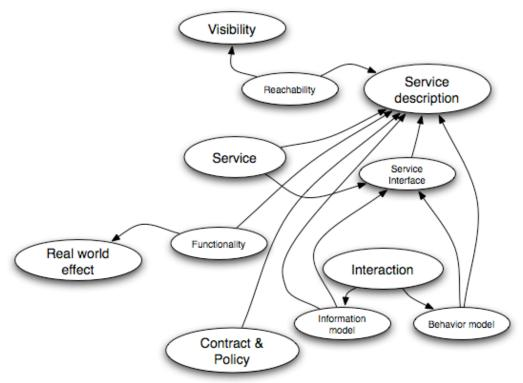


Figure 9 Service description

The purpose of description is to facilitate interaction and visibility, particularly when the participants are in different ownership domains, between participants in service interactions. By providing descriptions, it makes it possible for potential participants to construct systems that use services and even offer compatible services.

- For example, descriptions allow participants to discriminate amongst possible choices for service
- interaction; such as whether the service provides required capabilities, how to access the service,
- and negotiate over specific service functionality. In addition, descriptions can be used to support
- the management of services, both from the service provider's perspective and the service
- 574 consumer's perspective.
- 575 Best practice suggests that the service description SHOULD be represented using a standard,
- 576 referenceable format. Such a format facilitates the use of common processing tools (such as
- 577 discovery engines) that can capitalize on the service description.
- 578 While the concept of a SOA supports use of a service without the service consumer needing to
- 579 know the details of the service implementation, the service description makes available critical
- 580 information that a consumer needs in order to decide whether or not to use a service. In
- particular, a service consumer needs to possess the following items of information:
 - 1. That the service exists and is **reachable**;
 - 2. That the service performs a certain function or set of functions:
 - 3. That the service operates under a specified set of constraints and policies;
 - 4. That the service will (to some implicit or explicit extent) comply with policies as prescribed by the service consumer;
 - 5. How to interact with the service in order to achieve the required objectives, including the format and content of information exchanged between the service and the consumer and the sequences of information exchange that may be expected.
- 590 While each of these items SHOULD be represented in any service description, the details can be
- included through references (links) to external sources and are NOT REQUIRED to be incorporated explicitly. This enables reuse of standard definitions, such as for functionality or
- 593 policies.

582

583

584

585

586 587

588 589

602

- 594 Other sections of this document deal with these aspects of a service, but the following
- 595 subsections discuss important elements as these relate to the service description itself.

596 3.3.1.1 Service Reachability

- 597 Reachability is an inherently pairwise relationship between service providers and service
- 598 consumers. However, a service description SHOULD include sufficient data to enable a service
- 599 consumer and service provider to interact with each other. This MAY include metadata such as
- 600 the location of the service and what information protocols it supports and requires. It MAY also
- include dynamic information about the service, such as whether it is currently available.

3.3.1.2 Service Functionality

- A service description SHOULD unambiguously express the function(s) of the service and the real
- world effects (see Section 3.2.3) that result from it being invoked. This portion of the description
- 605 SHOULD be expressed in a way that is generally understandable by service consumers but able
- 606 to accommodate a vocabulary that is sufficiently expressive for the domain for which the service
- provides its functionality. The description of functionality may include, among other possibilities,
- a textual description intended for human consumption or identifiers or keywords referenced to
- 609 specific machine-processable definitions. For a full description, it MAY indicate multiple
- 610 identifiers or keywords from a number of different collections of definitions.
- 611 Part of the description of functionality may include underlying technical assumptions that
- determine the limits of functionality exposed by the service or of the underlying capability. For
- example, the amounts dispensed by an automated teller machine (ATM) are consistent with the
- assumption that the user is an individual rather than a business. To use the ATM, the user must
- not only adhere to the policies and satisfy the constraints of the associated financial institution
- 616 (see Section 3.3.1.3 for how this relates to service description and Section 3.3.2 for a detailed
- 617 discussion) but the user is limited to withdrawing certain fixed amounts of cash and a certain
- number of transactions in a specified period of time. The financial institution, as the underlying

soa-rm-cs

- 619 capability, does not have these limits but the service interface as exposed to its customers does,
- 620 consistent with its assumption of the needs of the intended user. If the assumption is not valid,
- the user may need to use another service to access the capability.

622 3.3.1.3 Policies Related to a Service

- 623 A service description MAY include support for associating policies with a service and providing
- 624 necessary information for prospective consumers to evaluate if a service will act in a manner
- 625 consistent with the consumer's constraints.

3.3.1.4 Service Interface

626

640

- The service interface is the means for interacting with a service. It includes the specific protocols,
- 628 commands, and information exchange by which actions are initiated that result in the real world
- 629 effects as specified through the service functionality portion of the service description.
- The specifics of the interface SHOULD be syntactically represented in a standard referenceable
- format. These prescribe what information needs to be provided to the service in order to access
- 632 its capabilities and interpret responses. This is often referred to as the service's information
- model, see Section 3.2.2.1. It should be noted that the particulars of the interface format are
- beyond the scope of the reference model. However, the existence of interfaces and accessible
- descriptions of those interfaces are fundamental to the SOA concept.
- While this discussion refers to a standard referenceable syntax for service descriptions, it is not
- 637 specified how the consumer accesses the interface definition nor how the service itself is
- 638 accessed. However, it is assumed that for a service to be usable, its interface MUST be
- represented in a format that allows interpretation of the interface information by its consumers.

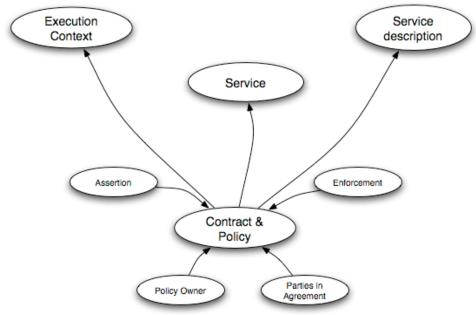
3.3.1.5 The Limits of Description

- There are well-known theoretic limits on the effectiveness of descriptions it is simply not
- 642 possible to specify, completely and unambiguously, the precise semantics of and all related
- information about a service.
- There will always be unstated assumptions made by the describer of a service that must be
- 645 implicitly shared by readers of the description. This applies to machine processable descriptions
- as well as to human readable descriptions.
- 647 Fortunately, complete precision is not necessary what is required is sufficient scope and
- 648 precision to support intended use.
- Another kind of limit of service descriptions is more straightforward: whenever a repository is
- 650 searched using any kind of query there is always the potential for zero or more responses no
- 651 matter how complete the search queries or the available descriptions appear to be. This is
- inherent in the principles involved in search.
- 653 In the case that there is more than one response, this set of responses has to be converted into a
- single choice. This is a private choice that must be made by the consumer of the search
- 655 information.

656

3.3.2 Policies and Contracts

- 657 A policy represents some constraint or condition on the use, deployment or description of an
- owned entity as defined by any participant. A contract, on the other hand, represents an
- agreement by two or more parties. Like policies, agreements are also about the conditions of use
- of a service; they may also constrain the expected real world effects of using a service. The
- reference model is focused primarily on the concept of policies and contracts as they apply to
- services. We are not concerned with the form or expressiveness of any language used to
- 663 express policies and contracts.



665 Figure

Figure 10 Policies and Contracts

3.3.2.1 Service Policy

Conceptually, there are three aspects of policies: the policy assertion, the policy owner (sometimes referred to as the policy subject) and policy enforcement.

For example, the assertion: "All messages are encrypted" is an assertion regarding the forms of messages. As an assertion, it is measurable: it may be true or false depending on whether the traffic is encrypted or not. Policy assertions are often about the way the service is realized; i.e., they are about the relationship between the service and its execution context, see 3.3.3.

A policy always represents a participant's point of view. An assertion becomes the policy of a participant when they adopt the assertion as their policy. This linking is normally not part of the assertion itself. For example, if the service consumer declares that "All messages are encrypted", then that reflects the policy of the service consumer. This policy is one that may be asserted by the service consumer independently of any agreement from the service provider.

Finally, a policy may be enforced. Techniques for the enforcement of policies depend on the nature of the policy. Conceptually, service policy enforcement amounts to ensuring that the policy assertion is consistent with the real world. This might mean preventing unauthorized actions to be performed or states to be entered into; it can also mean initiating compensatory actions when a policy violation has been detected. An unenforceable constraint is not a policy; it would be better described as a wish.

Policies potentially apply to many aspects of SOA: security, privacy, manageability, Quality of Service and so on. Beyond such infrastructure-oriented policies, participants MAY also express business-oriented policies – such as hours of business, return policies and so on.

Policy assertions SHOULD be written in a form that is understandable to, and processable by, the parties to whom the policy is directed. Policies MAY be automatically interpreted, depending on the purpose and applicability of the policy and how it might affect whether a particular service is used or not.

A natural point of contact between service participants and policies associated with the service is in the service description – see Section 3.3.1. It would be natural for the service description to contain references to the policies associated with the service.

3.3.2.2 Service Contract

Whereas a policy is associated with the point of view of individual participants, a contract represents an agreement between two or more participants. Like policies, contracts can cover a wide range of aspects of services: quality of service agreements, interface and choreography agreements and commercial agreements. Note that we are not necessarily referring to legal contracts here.

Thus, following the discussion above, a service contract is a measurable assertion that governs the requirements and expectations of two or more parties. Unlike policy enforcement, which is usually the responsibility of the policy owner, contract enforcement may involve resolving disputes between the parties to the contract. The resolution of such disputes may involve appeals to higher authorities.

Like policies, contracts may be expressed in a form that permits automated interpretation. Where a contract is used to codify the results of a service interaction, it is good practice to represent it in a machine processable form. Among other purposes, this facilitates automatic service composition. Where a contract is used to describe over-arching agreements between service providers and consumers, then the priority is likely to make such contracts readable by people.

Since a contract is inherently the result of agreement by the parties involved, there is a *process* associated with the agreement action. Even in the case of an implicitly agreed upon contract, there is logically an agreement action associated with the contract, even if there is no overt action of agreement. A contract may be arrived at by a mechanism that is not directly part of an SOA – an out of band process. Alternatively, a contract may be arrived at during the course of a service interaction – an in-band process.

3.3.3 Execution context

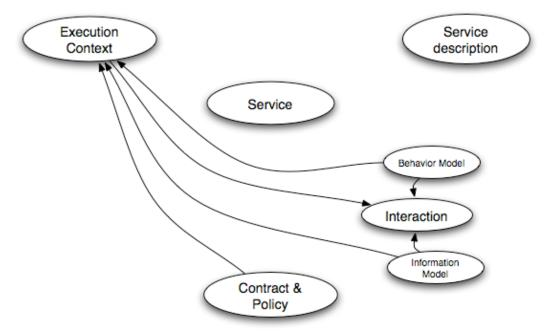


Figure 11 Execution Context

The **execution context** of a service interaction is the set of infrastructure elements, process entities, policy assertions and agreements that are identified as part of an instantiated service interaction, and thus forms a path between those with needs and those with capabilities.

As discussed in previous sections of this document, the service description (and a corresponding description associated with the service consumer and its needs) contains information that can include preferred protocols, semantics, policies and other conditions and assumptions that

soa-rm-cs

- describe how a service can and may be used. The participants (providers, consumers, and any third parties as noted below) must agree and acknowledge a consistent set of agreements in order to have a successful service interaction, i.e. realizing the described real world effects. The execution context is the collection of this consistent set of agreements.
- The consumer and provider can be envisioned as separate places on a map and, for a service to actually be invoked, a path must be established between those two places. This path is the execution context. As with a path between places, it can be a temporary connection (e.g. a tenuous footbridge of an ad hoc exchange) or a well-defined coordination (e.g. a super highway) that can be easily reused in the future.
- The execution context is not limited to one side of the interaction; rather it concerns the totality of the interaction including the service provider, the service consumer and the common infrastructure needed to mediate the interaction. While there may be third parties, for example, government regulators, who set some of the conditions for the execution context, this merely increases the conditions and constraints needing to be coordinated and may require additional information exchange to complete the execution context.
- The execution context is central to many aspects of a service interaction. It defines, for example, a decision point for policy enforcement relating to the service interaction. Note that a policy decision point is not necessarily the same as an enforcement point: an execution context is not by itself something that lends itself to enforcement. On the other hand, any enforcement mechanism of a policy is likely to take into account the particulars of the actual execution context.
- The execution context also allows us to distinguish services from one another. Different instances of the same service denoting interactions between a given service provider and different service consumers for example are distinguished by virtue of the fact that their execution contexts are different.
- Finally, the execution context is also the context in which the interpretation of data that is exchanged takes place. A particular string has a particular meaning in a service interaction in a particular context the execution context.
- An execution context often evolves during a service interaction. The set of infrastructure elements, the policies and agreements that apply to the interaction, may well change during a given service interaction. For example, at an initial point in an interaction, it may be decided by the parties that future communication should be encrypted. As a result the execution context also changes to incorporate the necessary infrastructure to support the encryption and continue the interaction.

4 Conformance Guidelines

759 760

761

762

763

764

765

766

767

768

769 770

771

772

773

774 775

776

777 778 The authors of this reference model envision that architects may wish to declare their work is conformant with this reference model. Conforming to a Reference Model is not generally an easily automatable task – given that the Reference Model's role is primarily to define concepts that are important to SOA rather than to give guidelines for implementing systems.

However, we do expect that any given Service Oriented Architecture will reference the concepts outlined in this specification. As such, we expect that any design for a system that adopts the SOA approach will

- · Have entities that can be identified as services as defined by this Reference Model;
- Be able to identify how visibility is established between service providers and consumers;
- Be able to identify how interaction is mediated;
 - Be able to identify how the effect of using services is understood;
 - Have descriptions associated with services;
 - Be able to identify the execution context required to support interaction; and
 - It will be possible to identify how policies are handled and how contracts may be modeled and enforced.

It is not appropriate for this specification to identify *best practices* with respect to building SOA-based systems. However, the ease with which the above elements can be identified within a given SOA-based system could have significant impact on the scalability, maintainability and ease of use of the system.

5 References 779 **5.1 Normative** 780 781 [RFC2119] S. Bradner, Key words for use in RFCs to Indicate Requirement Levels, http://www.ietf.org/rfc/rfc2119.txt, IETF RFC 2119, March 1997. 782 783 5.2 Non-Normative 784 [W3C WSA] 785 W3C Working Group Note "Web Services Architecture", http://www.w3.org/TR/ws-arch/, 11 February 2004

2 August 2006

786

A. Glossary

The glossary contains a concise definition of terms used within this specification, but the full description in the text is the normative description.

790 791

792

793 794

795

796 797

798

799

800

801

802

803

804

805

806

807

808

809

810

811

812

813

814

815

816 817

818

819

821

822 823

824

825 826

827

828

787

Action Model

The characterization of the permissible actions that may be invoked against a service. See Section 3.2.2.2.1.

Awareness

A state whereby one party has knowledge of the existence of the other party. Awareness does not imply willingness or reachability. See Section 3.2.1.1.

Behavior Model

The characterization of (and responses to, and temporal dependencies between) the actions on a service. See Section 3.2.2.2.

Capability

A real-world effect that a service provider is able to provide to a service consumer. See Section 2.1.

Execution context

The set of technical and business elements that form a path between those with needs and those with capabilities and that permit service providers and consumers to interact. See Section 3.3.3.

Framework

A set of assumptions, concepts, values, and practices that constitutes a way of viewing the current environment.

Idempotency/Idempotent

A characteristic of a service whereby multiple attempts to change a state will always and only generate a single change of state if the operation has already been successfully completed once. See Section 3.2.2.2.2.

Information model

The characterization of the information that is associated with the use of a service. See Section 3.2.2.1.

Interaction

The activity involved in making using of a capability offered, usually across an ownership boundary, in order to achieve a particular desired real-world effect. See Section 3.2.3.

820 Offer

An invitation to use the capabilities made available by a service provider in accordance with some set of policies.

Policy

A statement of obligations, constraints or other conditions of use of an owned entity as defined by a participant. See Section 3.3.2.

Process Model

The characterization of the temporal relationships between and temporal properties of actions and events associated with interacting with the service. See Section 3.2.2.2.2.

Reachability

829

832

833

834

835

836

837 838

839

840

841 842

843

844

845

846

847

848 849

850

851

852

853

854 855

856

857 858

859

860

861

862 863

864

865

866

867 868

869

870

872

873

The ability of a service consumer and service provider to interact. Reachability is an aspect of visibility. See Section 3.2.1.3.

Real world effect

The actual result of using a service, rather than merely the capability offered by a service provider. See Section 3.2.3.

Reference Architecture

A reference architecture is an architectural design pattern that indicates how an abstract set of mechanisms and relationships realizes a predetermined set of requirements. See Section 1.1.

Reference Model

A reference model is an abstract framework for understanding significant relationships among the entities of some environment that enables the development of specific architectures using consistent standards or specifications supporting that environment.

A reference model consists of a minimal set of unifying concepts, axioms and relationships within a particular problem domain, and is independent of specific standards, technologies, implementations, or other concrete details. See Section 1.1.

Semantics

A conceptualization of the implied meaning of information, that requires words and/or symbols within a usage context. See Section 3.2.2.1.2.

Semantic Engagement

The relationship between an agent and a set of information that depends on a particular interpretation of the information. See Section 3.2.2.1.

Service

The means by which the needs of a consumer are brought together with the capabilities of a provider. See Section 3.1.

Service Consumer

An entity which seeks to satisfy a particular need through the use capabilities offered by means of a service.

Service description

The information needed in order to use, or consider using, a service. See Section 3.3.1.

Service Interface

The means by which the underlying capabilities of a service are accessed. See Section 3.3.1.4.

Service Oriented Architecture (SOA)

Service Oriented Architecture is a paradigm for organizing and utilizing distributed capabilities that may be under the control of different ownership domains. It provides a uniform means to offer, discover, interact with and use capabilities to produce desired effects consistent with measurable preconditions and expectations. See Section 2.1.

Service Provider

An entity (person or organization) that offers the use of capabilities by means of a service.

871 Shared state

The set of facts and commitments that manifest themselves to service participants as a result of interacting with a service.

874	
875	Software Architecture
876 877	The structure or structures of an information system consisting of entities and their externally visible properties, and the relationships among them.
878	Visibility
879 880	The capacity for those with needs and those with capabilities to be able to interact with each other. See Section 3.2.1.
881	Willingness
882	A predisposition of service providers and consumers to interact. See Section 3.2.1.2.

B. Acknowledgments

884 The following individuals were members of the committee during the development of this 885 specification and are gratefully acknowledged:

886 **Participants:**

883

893

896

887 Christopher Bashioum, Mitre Corporation 888 Prasanta Behera, Individual Member 889 Kathryn Breininger, The Boeing Company Rex Brooks, HumanMarkup.org, Inc. 890 891 Al Brown, FileNet Corporation 892 Peter F Brown, Individual Member Joseph Chiusano, Booz Allen Hamilton

894 David Ellis, Individual Member

895 Robert S. Ellinger, Northrop Grumman Corporation

Jeff Estefan, Jet Propulsion Laboratory

Don Flinn, Individual Member 897 Steve Jones, Capgemini 898

899 Gregory Kohring, NEC Europe Ltd. Ken Laskey, Mitre Corporation 900

901 C. Matthew MacKenzie (secretary), Adobe Systems

902 Francis McCabe (secretary), Fujitsu Laboratories of America Ltd.

Wesley McGregor, Treasury Board of Canada, Secretariat 903 904 Tom Merkle, Lockheed Martin Information Technology

905 Rebekah Metz, Booz Allen Hamilton Oleg Mikulinsky, WebLayers, Inc. 906

Jyoti Namjoshi, Patni Computer Systems Ltd. 907

908 Duane Nickull (chair), Adobe Systems 909 George Ntinolazos, Strata Software Ltd 910 Joseph Pantella, Individual Member Ron Schuldt, Lockheed Martin 911

Michael Stiefel, Reliable Software, Inc. 912 913 Danny Thornton, Individual Member

914 Michal Zaremba, Digital Enterprise Research Institute

2 August 2006